**Semester End Feedback** 

Academic Year: 2022-23

#### MASTER OF BUSINESS ADMINISTRATION

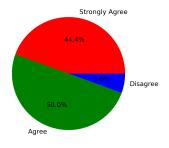
(Second Year)

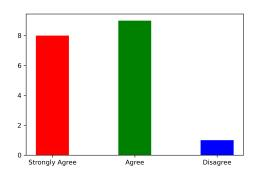
#### Feedback on Academics

Total No. of Students participated in the survey: 18

1. You have acquired the knowledge and skill levels appropriate to the course.

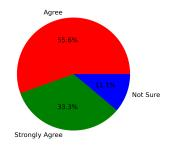
Strongly Agree [4] =44.44% Agree [3] =50.0% Disagree [2] =5.56% Not sure [1] =0

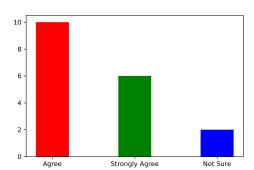




2. You are able to use the knowledge and skills acquired to identify, formulate, investigate, analyze and solve business problems in a simulated or in a real-life environment.

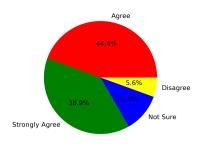
Strongly Agree [4] =33.33% Agree [3] =55.56% Disagree [2] =0 Not sure [1] =11.11%

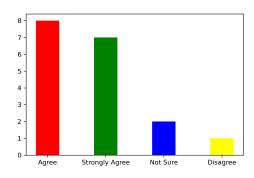




3. You have the ability to design solutions to corporate problems using contemporary techniques, resources, and management tools learnt during the course.

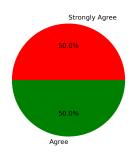
Strongly Agree [4] =38.89% Agree [3] =44.44% Disagree [2] =5.56% Not sure [1] =11.11%






#### 4. The course has helped you to gain ability to work effectively as a member and a leader in teams.

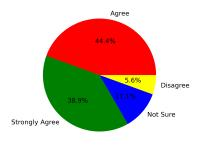
Strongly Agree [4] =50.0% Agree [3] =50.0% Disagree [2] =0 Not sure [1] =0

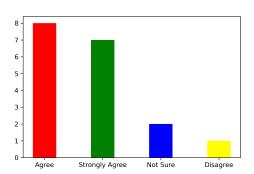




# 5. The course has helped you to gain ability to communicate effectively with all the stakeholders as a part of your future job role as a manager.

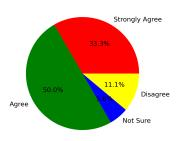
Strongly Agree [4] =38.89% Agree [3] =44.44% Disagree [2] =5.56% Not sure [1] =11.11%

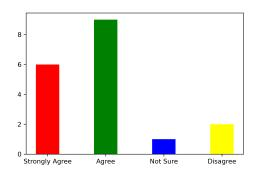




# 6. The course has helped you to apply ethical principles and make ethical choices for the larger interest of Enterprise, Public and Society.

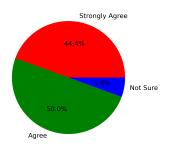
Strongly Agree [4] =33.33% Agree [3] =50.0% Disagree [2] =11.11% Not sure [1] =5.56%

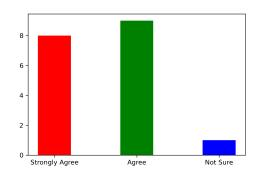




## 7. The course has helped you to engage in independent and life-long learning so that you may evolve as a responsible Corporate Leader.

Strongly Agree [4] =44.44% Agree [3] =50.0% Disagree [2] =0 Not sure [1] =5.56%





### **Summary**

Strongly Agree: 40.48%

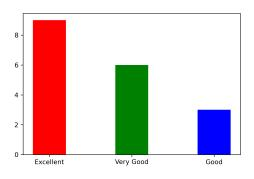
Agree: 49.21% Disagree: 3.97% Not Sure: 6.35%

### **Feedback on Facilities**

#### 1. Water facility

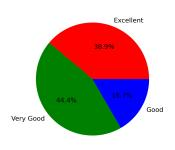
Excellent [4] = 50.0% Very Good [3] = 33.33% Good [2] = 16.67% Poor [1] = 0

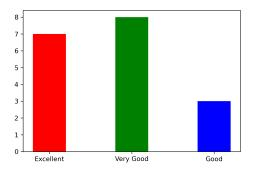




#### 2. Cleanliness and Hygiene

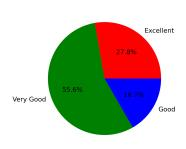
Excellent [4] =38.89% Very Good [3] =44.44% Good [2] =16.67% Poor [1] =0

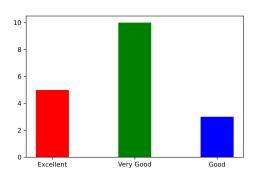




## 3. Canteen facility

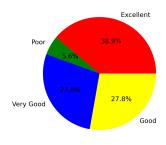
Excellent [4] =27.78% Very Good [3] =55.56% Good [2] =16.67% Poor [1] =0

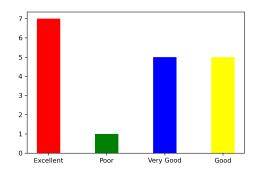




#### 4. Internet facility

Excellent [4] =38.89% Very Good [3] =27.78% Good [2] =27.78% Poor [1] =5.56%





### **Summary**

Excellent: 38.89% Very Good: 40.28% Good: 19.44% Poor: 1.39%

This is a computer generated statement and does not require a signature.