Semester End Feedback

Academic Year: 2022-23

MECHANICAL ENGINEERING

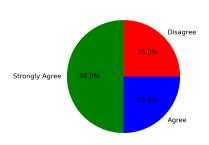
(First Year)

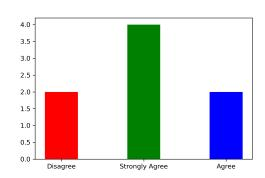
Feedback on Academics

Total No. of Students participated in the survey: 8

1. Did you acquire any new technical or scientific knowledge?

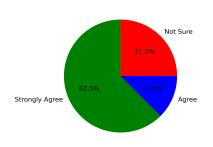
Strongly Agree [4] =0 Agree [3] =25.0% Disagree [2] =25.0% Not sure [1] =0

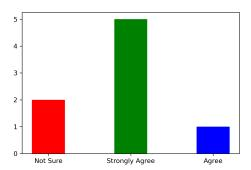




2. Are you able to apply the knowledge and skills you gained in real life problem solving?

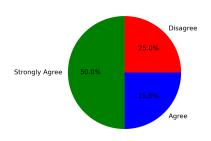
Strongly Agree [4] =0 Agree [3] =12.5% Disagree [2] =0 Not sure [1] =25.0%

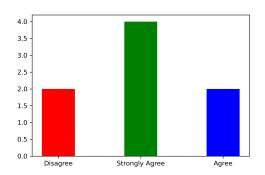




3. Are the subjects you studied relevant to the current industry need?

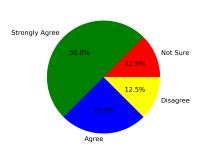
Strongly Agree [4] =0 Agree [3] =25.0% Disagree [2] =25.0% Not sure [1] =0

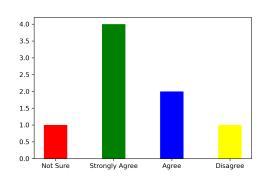




4. Availability and adequacy of modern tools in the laboratories?

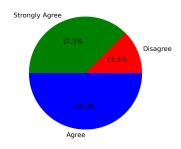
Strongly Agree [4] =0 Agree [3] =25.0% Disagree [2] =12.5% Not sure [1] =12.5%

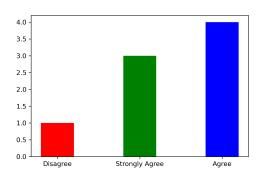




5. Are the experiments/practical prescribed in the subjects/courses helpful for your future?

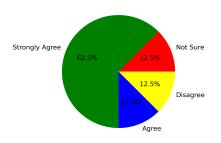
Strongly Agree [4] =0 Agree [3] =50.0% Disagree [2] =12.5% Not sure [1] =0

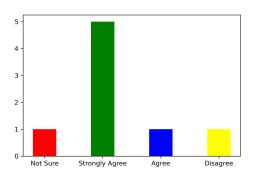




6. How is the mentorship and counselling process in the department?

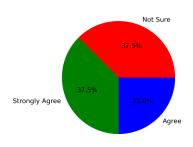
Strongly Agree [4] =0 Agree [3] =12.5% Disagree [2] =12.5% Not sure [1] =12.5%

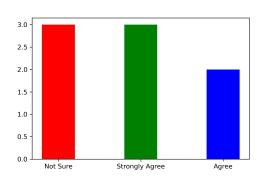




7. How is the overall learning environment?

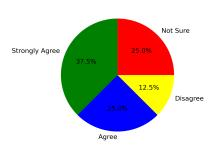
Strongly Agree [4] =0 Agree [3] =25.0% Disagree [2] =0 Not sure [1] =37.5%

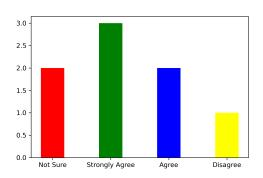




8. Did you improve your communication skill?

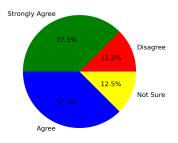
Strongly Agree [4] =0 Agree [3] =25.0% Disagree [2] =12.5% Not sure [1] =25.0%

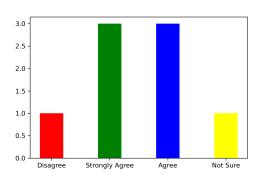




9. Are the teachers able to demonstrate the required knowledge and skills?

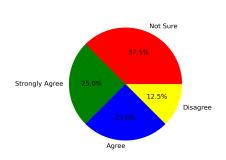
Strongly Agree [4] =0 Agree [3] =37.5% Disagree [2] =12.5% Not sure [1] =12.5%

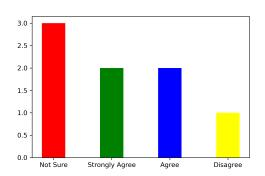




10. Is the pedagogy used by the teachers effective and interesting?

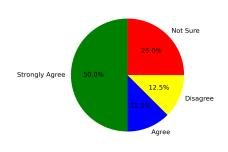
Strongly Agree [4] =0 Agree [3] =25.0% Disagree [2] =12.5% Not sure [1] =37.5%

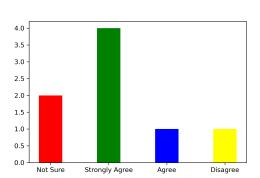




11. Are the opportunities provided for cocurricular and extracurricular activities?

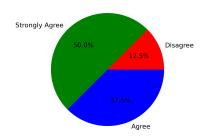
Strongly Agree [4] =0 Agree [3] =12.5% Disagree [2] =12.5% Not sure [1] =25.0%

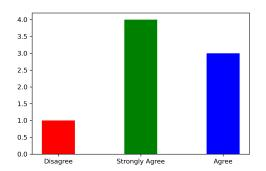




12. Are events (workshop/seminar/webinar etc.) conducted for the holistic development of the students and to bridge industry-academia gap?

Strongly Agree [4] =0 Agree [3] =37.5% Disagree [2] =12.5% Not sure [1] =0





Summary

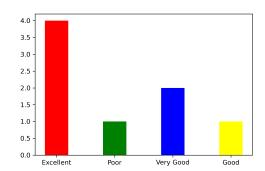
Strongly Agree: 0.0% Agree: 48.08% Disagree: 23.08% Not Sure: 28.85%

Feedback on Facilities

1. Laboratory facility

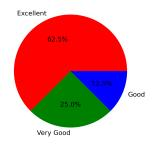
Excellent [4] =50.0% Very Good [3] =25.0% Good [2] =12.5% Poor [1] =12.5%

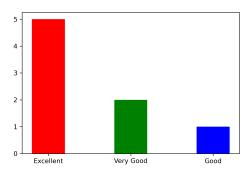




2. Library facility

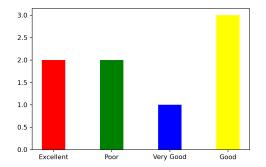
Excellent [4] =62.5% Very Good [3] =25.0% Good [2] =12.5% Poor [1] =0





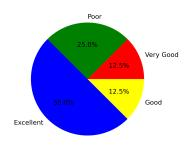
3. Hostel facility (if applicable)

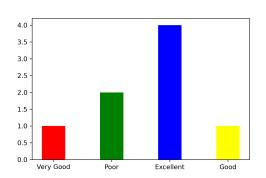




4. Sports facility

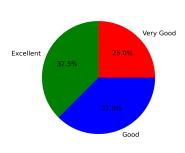
Excellent [4] =50.0% Very Good [3] =12.5% Good [2] =12.5% Poor [1] =25.0%

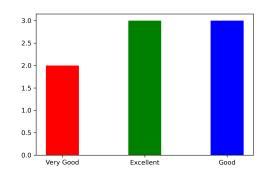




5. Water facility

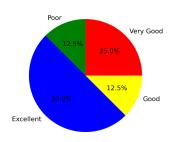
Excellent [4] =37.5% Very Good [3] =25.0% Good [2] =37.5% Poor [1] =0

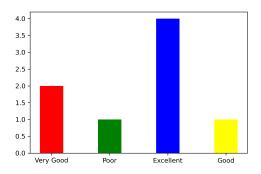




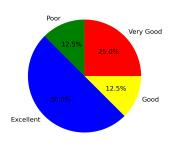
6. Cleanliness and Hygiene

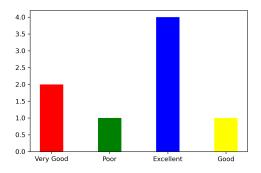
Excellent [4] =50.0% Very Good [3] =25.0% Good [2] =12.5% Poor [1] =12.5%





7. Canteen facility

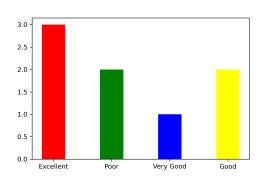




8. Internet facility

Excellent [4] = 37.5% Very Good [3] = 12.5% Good [2] = 25.0% Poor [1] = 25.0%





Summary

Excellent: 45.31% Very Good: 20.31% Good: 20.31% Poor: 14.06%

This is a computer generated statement and does not require a signature.